

12-Feb-2020

NetApp, Inc. (NTAP)

Q3 2020 Earnings Call

CORPORATE PARTICIPANTS

Kris Newton

Vice President-Corporate Communications & Investor Relations, NetApp, Inc.

George Kurian

President, Chief Executive Officer & Director, NetApp, Inc.

Ronald J. Pasek

Executive Vice President & Chief Financial Officer, NetApp, Inc.

OTHER PARTICIPANTS

Karl Ackerman

Analyst, Cowen and Company, LLC

Rod Hall

Analyst, Goldman Sachs & Co. LLC

Wamsi Mohan

Analyst, Bank of America Merrill Lynch (US)

Kathryn L. Huberty

Analyst, Morgan Stanley & Co. LLC

Tim Long

Analyst, Barclays Capital, Inc.

Aaron Rakers

Analyst, Wells Fargo Securities LLC

Mehdi Hosseini

Analyst, Susquehanna International Group

Matthew Cabral

Analyst, Credit Suisse Securities (USA) LLC

Ananda Baruah

Analyst, Loop Capital Markets LLC

Matthew John Sheerin

Analyst, Stifel, Nicolaus & Co., Inc.

Steven Fox

Analyst, Cross Research LLC

Jim Suva

Analyst, Citigroup Investment Research

Simon Leopold

Analyst, Raymond James & Associates, Inc.

Louis Miscioscia

Analyst, Daiwa Capital Markets America, Inc.

Eric Martinuzzi

Analyst, Lake Street Capital Markets LLC

Nikolay Todorov

Analyst, Longbow Research LLC

George Iwanyc

Analyst, Oppenheimer & Co., Inc.

Nehal Sushil Chokshi

Analyst, Maxim Group LLC

MANAGEMENT DISCUSSION SECTION

Operator: Good day, ladies and gentlemen, and welcome to the NetApp Third Quarter of Fiscal Year 2020 Conference Call. My name is Cherrie and I will be your conference call coordinator for today. At this time, all participants are in a listen-only mode. Later, we will conduct a question-and-answer session and instructions will be given at that time.

I will now like to turn the call over to Kris Newton, Vice President, Corporate Communications and Investor Relations. Please proceed, Ms. Newton.

Kris Newton

Vice President-Corporate Communications & Investor Relations, NetApp, Inc.

Thank you for joining us. With me today are our CEO, George Kurian; and CFO, Ron Pasek. This call is being webcast live and will be available for replay on our website at netapp.com.

During today's call, we will make forward-looking statements and projections with respect to our financial outlook and future prospects such as our guidance for the fourth quarter and full fiscal year 2020, our expectations regarding future revenue, profitability, and shareholder returns, and our ability to improve execution, gain share, reaccelerate growth and expand our sales capacity without increasing total operating expenses, all of which involve risk and uncertainty. We disclaim any obligation to update our forward-looking statements and projections. Actual results may differ materially for a variety of reasons, including macroeconomic and market conditions, the IT capital spending environment, and our ability to expand our total available market, acquire new accounts, expand an existing accountant, capitalize on our Data Fabric strategy, improve our consistency of sales execution and continue our capital allocation strategy.

Please also refer to the documents we file from time to time with the SEC and available on our website, specifically our most recent Form 10-K for fiscal year 2019, including the Management's Discussion and Analysis of Financial Conditions and Results of Operations and Risk Factors sections, and our current reports on Form 8-K.

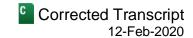
During the call, all financial measures presented will be non-GAAP unless otherwise indicated. Reconciliations of GAAP to non-GAAP estimates are posted on our website.

I'll now turn the call over to George.

George Kurian

President, Chief Executive Officer & Director, NetApp, Inc.

Thanks, Kris. Good afternoon, everyone. Before I get into our results for the third quarter, I want to take a moment to talk about Ron. Today, we announced that Ron has decided to retire by the end of the fiscal year. I want to recognize his many contributions since joining NetApp in 2016. Under Ron's leadership, we have increased product margins by 10 points, nearly doubled our earnings power and raised our dividend by over 100%. He has played a pivotal role in helping NetApp navigate a transformational period as we focus on becoming the leader in hybrid cloud data services. I think you'll agree that he's always been a true and honest broker. Knowing that this is his last earnings call before he retires is certainly bittersweet for me.



We continuously think about what's next for the company, and that includes thoughtful, proactive succession planning. To that end, Ron and I have been talking about the prospect of this transition for some time. During the search process, we have been focused on finding the right person to take on the role of Chief Financial Officer, and I'm very pleased with the quality of candidates. I expect that we'll have someone in the role before the end of the quarter. Ron will stay on to ensure a seamless transition, and I'm grateful for that.

Ronald J. Pasek

Executive Vice President & Chief Financial Officer, NetApp, Inc.

Thank you, George. Let me start by expressing my deep appreciation for the opportunity to work alongside the talented team here at NetApp. These past four years have been incredibly rewarding. The team has proved to be collaborative, innovative and empowering, and I'm proud of what we've achieved during my time here. I also want to thank the investor and analyst community as it's been a genuine pleasure working with all of you. This is an exciting time for our industry and for NetApp, and I look forward to helping our next CFO transition into the role.

George Kurian

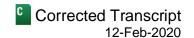
President, Chief Executive Officer & Director, NetApp, Inc.

Thank you, Ron. Now, let's turn to an overview of the quarter. Despite the top-line challenges, we continued our operational discipline, highlighted by strong gross margin, cash flow and operating leverage, without the benefit from anticipated ELA revenue in the quarter. These results reflect the strength of our business model as we take deliberate steps to better capitalize on our opportunity and return the company to growth. However, macroeconomic headwinds and unpredictability in large enterprise purchasing behavior persists. Customers are on a journey to the cloud, and they are looking to NetApp to help them as they grapple with the complexities of data management in hybrid multi-cloud IT environments. With our Data Fabric strategy, we help customers address these challenges, giving us access to new buyers and workloads as well as increasing the relevance of NetApp to companies both large and small.

We not only have opportunity in the public cloud, but we also have increased our value for on-premises deployments. Our ability to deliver real business value to customers' hybrid multi-cloud environments fuels my confidence that we can return to growth. While we see exceptional opportunity ahead, we are planning our business assuming no change in external factors for the foreseeable future. To improve our execution in this environment, we laid out a plan at the start of the fiscal year to replicate our proven areas of success by getting in front of more buyers with our full portfolio. We are on track to increase sales capacity by approximately 200 primary sales resources by the end of Q1 fiscal year 2021 without adding to the total operating expenses for the company.

The majority of the sales head count will be deployed in our Americas geography. They will be focused on acquiring new accounts and engaging new buyers like cloud architects in existing accounts. We are seeing early signs of success by expanding our reach and focus on new customer acquisition. Our dedicated acquired districts continue to deliver strong growth across all metrics: sales, units and customers. The growth of these metrics accelerated in Q3 as did the growth of the pipeline, pointing to continued progress in coming quarters. While the acquired districts performed well, we still need to broaden our share of wallet at our largest customers. We are making progress here; however, it is in our largest accounts, which have the greatest exposure to the macro that the demand environment is the least predictable.

In Q3, our All-Flash Array business, inclusive of All-Flash FAS, EF and SolidFire products and services increased from Q2 to an annualized net revenue run rate of \$2.3 billion. We introduced new All-Flash Array and Hybrid Flash Array platforms as well as a SAN optimized All-Flash Array, which delivers a simplified and dedicated fan



experience. Our core storage offerings continue to gain industry accolades. Last quarter, NetApp took the highest ranking in the leaders quadrant of Gartner's Magic Quadrant for Primary Storage. In Q3, NetApp was named a leader in IDC's file-based storage MarketScape with the recommendation that customers in need of hybrid cloud solutions should consider NetApp because of our expanded product portfolio, investments and vision.

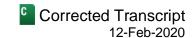
Our building blocks for private cloud deployments, SolidFire, NetApp HCI and StorageGRID enable customers to bring public cloud-like experience and economics into their data centers. Our private cloud business, inclusive of products and services, grew 10% from last year, attaining an annualized net revenue run rate of almost \$350 million. To meet the increasing demand for object storage, NetApp announced new StorageGRID software platforms and the ability to tier to Azure Blob Storage. IDC named NetApp a leader in its object-based storage MarketScape, citing our vast experience in unstructured data. They recommend customers consider StorageGRID when dealing with petabyte scale datasets across various deployment locations because of its unique hybrid multi-cloud integrations.

Based on the last month of Q3, our annualized recurring revenue for cloud data services increased to approximately \$83 million, up 146% year-over-year. We are now generally available with both cloud volume service and cloud volumes ONTAP for all the leading hyperscale cloud providers: Microsoft Azure, Google Cloud and Amazon Web Services. Additionally, we added cloud compliance as a feature to cloud volumes ONTAP, which helps customers comply with today's privacy and other data regulations. We continue to see a healthy mix of customers new to NetApp in our cloud services as they enable us to acquire new customers and reach new buyers as well as expand the datasets managed at existing customers. Our deep integration for a broad and growing range of use cases with the leading public clouds and industry-leading technology for on-premises storage solutions gives us a sustainable competitive advantage.

Let me share with you a few customer examples to illustrate how our Data Fabric strategy allows us to acquire new customers, expand our footprint at existing customers and increase our strategic value. A US-based research hospital in one of our acquired districts chose to go with NetApp on-premises and in the cloud. Our ability to connect their data centers to each other and to multiple public cloud providers, all with a consistent management interface, placed us well ahead of the competition in addressing the customer's requirements. A global retailer and current NetApp customer has halted its on-premises IT spending in favor of a cloud-first strategy. They plan to migrate their large SAP HANA environment to the cloud to gain flexibility and speed of scale using cloud volumes ONTAP and Azure NetApp Files. Because of our ability to help the customer easily migrate to the cloud, we will retain not only the data currently managed by NetApp in their data centers, but we will also move competitors on premise's footprints onto NetApp in the cloud.

And finally, on our Q1 call, I told you that we were working with a Fortune 10 company to migrate its existing data centers to the cloud. That customer now has line of sight to move 100 petabytes of data, largely from our competitor's systems to Azure NetApp Files. By partnering with them to achieve their cloud-first initiative, we have elevated NetApp from an infrastructure provider with a minority position in their data center to a key strategic partner. The power of our Data Fabric strategy increases our strategic relevance to customers, which creates long-term value for NetApp and our shareholders. It enables us to reach new buyers through new pathways, address new workloads and expand our presence with existing customers. And it drives our innovation agenda, which we advanced significantly in the quarter. We are delivering an enormous amount of value to a growing number of customers. Only NetApp has the strategy, the innovation portfolio and customer experience to help customers succeed in hybrid multi-cloud IT.

Our strong business model, resulting from the hard work we conducted to improve gross margin and our cost structure over the last several years, enables us to navigate the dynamics of the macro economy and customer



demand environment, while making the strategic investments necessary to cement our leadership in hybrid cloud data services.

With that, I'll turn it over to Ron for more details on the quarter and our expectations. Ron?

Ronald J. Pasek

Executive Vice President & Chief Financial Officer, NetApp, Inc.

Thanks, George. As a reminder, I'll be referring to non-GAAP numbers unless otherwise noted. As George highlighted, in Q3, we delivered solid margins and operating leverage in the face of revenue weakness. Despite the demand uncertainty, we generated strong free cash flow and remain confident in our product leadership and strategy to reaccelerate growth going forward. Before discussing our guidance, I'll provide further detail on our Q3 performance.

In Q3, net revenues of \$1.4 billion decreased 10% year-over-year. We had zero ELA revenue in the quarter, although we had expected approximately \$50 million. Product revenue of \$787 million decreased approximately 19% year-over-year. Moving down the P&L, software maintenance and hardware maintenance revenue of \$556 million was up nearly 5% year-over-year with better execution in our renewals business starting to deliver results. Deferred revenue increased 6% year-over-year in Q3. Gross margin of 67.8% was above our guidance. Product gross margin was 55.4%, which is an increase of 2.8 points year-over-year. The year-over-year improvement was driven by continued sales force discipline, an increase in All-Flash product mix and cost reductions. Q3 was the 12th straight quarter we increased product margins year-over-year when adjusting for the benefit of ELAs.

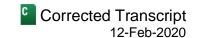
The Q2 to Q3 seasonal decrease in product margins was driven by customer and product mix. We have seen almost no degradation in product margins as a result of increased NAND pricing. The combination of software and hardware maintenance and other services gross margin of 83.6% increased nearly 200 basis points year-over-year driven by continued productivity improvements.

Q3 operating expenses of \$640 million increased approximately 2% year-over-year driven by annual merit increases. Operating margin was 22.2% and in line with our guidance. EPS of \$1.16 was down 3% year-over-year, but well within the guidance range.

We closed Q3 with \$3 billion in cash and short-term investments. Our cash conversion cycle was a positive one day, an increase of 12 days year-over-year. DSO of 53 days was up 2 days year-over-year. DIO was 22 days, an increase of 7 days year-over-year; and DPO was 75 days, down 3 days year-over-year. Cash flow from operations was \$420 million. Free cash flow was \$388 million, representing 28% of revenue. We are maintaining our expectation for free cash flow to be in the range of 19% to 21% of revenues in fiscal 2020.

During Q3, we repurchased 8.2 million shares at an average price of \$61.20 for a total of \$500 million. As of the end of Q3, we had \$640 million remaining on our original \$4 billion buyback authorization. Weighted average diluted shares outstanding were 229 million, down 26 million shares year-on-year, representing a 10% decrease. During the quarter, we paid out \$108 million in cash dividends. In total, we returned \$608 million to shareholders in the quarter. Our fiscal Q4 cash dividend will be \$0.48 per share.

Now, on to guidance, as we've noted over the past several quarters, the demand environment continues to be challenged. As a result, we expect Q4 net revenues to range between \$1.455 billion and \$1.605 billion, which at the midpoint implies a 4% decline in revenues year-over-year, including a 0.5 point of currency headwind. Consistent with normal seasonal sequential decline in gross margin from Q3 to Q4 associated with product revenue being a larger portion of the overall revenue mix, we expect consolidated gross margin to range between



66% and 67%. We expect Q4 operating margin to range between 23% and 24%. We expect earnings per share for Q4 to range between \$1.28 and \$1.36 per share, which at the midpoint implies an 8% increase year-over-year.

The midpoint of our Q4 revenue guidance implies that total fiscal 2020 revenue will be down 10% with ELAs being approximately 1% of total revenues. Our Q4 guidance also implies fiscal 2020 gross margin of 67% to 68% and operating margin of approximately 21%. We expect fiscal 2020 EPS to be down approximately 7% year-over-year and within the range we guided last quarter.

As George noted, we are seeing early signs of success from our strategic investments in sales coverage, which provides confidence in our ability to return the company to long-term growth. I want to again thank the NetApp team, our shareholders, customers and partners for making the last four years a rewarding experience.

With that, I'll hand it back to Kris to open the call for Q&A. Kris?

Kris Newton

Vice President-Corporate Communications & Investor Relations, NetApp, Inc.

Thanks, Ron. We'll now open the call for Q&A. Please be respectful of your peers and limit yourself to just one question so we can get to as many people as possible. Operator?

QUESTION AND ANSWER SECTION

Operator: Thank you. [Operator Instructions] Our first question comes from Karl Ackerman with Cowen.

Karl Ackerman

Analyst, Cowen and Company, LLC

Hey. Good afternoon. Thank you for letting me ask a question. Ron, I guess if – I guess I'm not sure what we should assume for ELA revenue in the April quarter guide. But even if we were to back out ELA revenue in the guide, it would seem that product gross margins will take a step down by a couple hundred basis points. And so, I guess, am I missing something? And then secondarily, would that be based on component cost headwinds from NAND, or are there other manufacturing costs we should be thinking about? Thank you.

Ronald J. Pasek

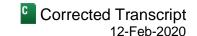
Executive Vice President & Chief Financial Officer, NetApp, Inc.

Thanks, Karl. So as you know, we don't guide product margins discretely, but what we do have is about 1% of ELAs for the year in Q4 as opposed to what we had before as 2%. There's a lot of other – so, first of all, with respect to component costs, it was a very small amount we saw quarter-to-quarter from Q2 to Q3 that was a headwind to gross margin. It was 0.1%. But there's a whole lot of other mix, right? There's mix by product. If we have a higher flash mix, it tends to help margin, all things being equal. If we have a higher software mix, it helps gross margin. So, there's a lot of dynamics under there. I wouldn't read anything into it with respect to component costs.

George Kurian

President, Chief Executive Officer & Director, NetApp, Inc.

I think, with regard to the Q4 guide, the gross margin picture is affected by the fact that the mix between products and services leans more to products than it did in Q3. That's the typical seasonality that we see in a Q4 seasonal



pattern. So, we are not seeing anything specific other than just the mix of product and services being a little different than it was this quarter.

Karl Ackerman

Analyst, Cowen and Company, LLC

Thank you. Best of luck, Ron, and thanks. It's great to meet you and hope all is well. Thank you.

Ronald J. Pasek

Executive Vice President & Chief Financial Officer, NetApp, Inc.

Thanks, Karl.

Kris Newton
Vice President-Corporate Communications & Investor Relations, NetApp, Inc.

Thank you, Karl. Next question?

Operator: Our next question comes from Rod Hall with Goldman Sachs.

Rod Hall

Analyst, Goldman Sachs & Co. LLC

Yeah. Hi, guys. Thanks for the question. Congratulations on the retirement, Ron. Good working with you. And I wanted to just go back to these ELAs. I'm calculating – if you're saying 1% of full year revenue, I mean, the exact calculation on that's about \$55 million. I'm assuming it's a rough estimate. It could be \$50 million. But just three months ago, you guys thought it would be \$100 million, and I'm just wondering why you continue to think you've got visibility here when you have so much uncertainty on these ELAs? And why include them in the guidance given all that?

Ronald J. Pasek

Executive Vice President & Chief Financial Officer, NetApp, Inc.

We can see some of them. They're still difficult to predict, and they always were back-end loaded. So, some of the ones that we expected in Q4 probably going to slip out of the year. That's really it. But it's a very different year than last year. Last year, they're front-end loaded. This year, they're back-end loaded. As we told you, they're difficult to predict in a quarter. And then if they come at the end of the year, they're difficult to predict [ph] if they're (00:22:03) going to come in the year. So, it's just that simple.

Having said all that, we still are really happy with the gross margin performance of the underlying product revenue. It's very strong. It won't be a headwind because of a lack of ELAs year-to-year.

George Kurian

President, Chief Executive Officer & Director, NetApp, Inc.

I think, as Ron said, Rod, these ELAs are meant to make it easier for the customer to buy, and they benefit from the structure of the ELAs to being able to buy more product more easily. We've always said they are choppy and hard to predict. We have deep engagements with the customers that we are structuring ELAs with. And we had, we thought, one in the quarter that has moved out and that's why we've also taken down the range from 2% to 1%. So, we're trying to do the best we can to give you a view of what's available. And we're balancing that with the probability that some of them may not happen in the year.

Corrected Transcript
12-Feb-2020

Rod Hall

Analyst, Goldman Sachs & Co. LLC

Could you guys elaborate? I mean, you say it's one, George? Is this just a few ELA deals that would have amounted to \$100 million instead of the \$55 million? Maybe that's a couple deals. Or can you give us any idea on that?

George Kurian

President, Chief Executive Officer & Director, NetApp, Inc.

Listen, I think these are, by nature, large transactions with a very few customers, right. It's -1% or 2% of our total revenue is not a large number, and the number of those transactions are very, very few. So, each of them are lumpy, hard to predict and sizable. And I'll just leave it there. All right.

Rod Hall

Analyst, Goldman Sachs & Co. LLC

Okay. All right. Thank you, guys.

Kris Newton

Vice President-Corporate Communications & Investor Relations, NetApp, Inc.

Thanks, Rod. Next question.

Operator: Our next question comes from Wamsi Mohan with Bank of America.

Wamsi Mohan

Analyst, Bank of America Merrill Lynch (US)


Yes. Thank you. I know you just guided Q4, but could you give us any sense at all of how we should look at fiscal 2021? You have NAND pricing moving up again. Your compares are quite easy. Cloud data services seems to be doing better. Can you give us some guideposts on fiscal 2021, talk about maybe at least some of the puts and takes on revenue and also on gross margins, if you could, please?

George Kurian

President, Chief Executive Officer & Director, NetApp, Inc.

Listen, let me just kind of – we're not going to guide the next fiscal year. We'll give you that guidance when we actually guide it. I can tell you that, first of all, the investments we are making in additional sales coverage, we are on track against our target of 200 incremental sales head count covering new accounts and driving customer acquisition by the end of Q1 fiscal year 2020. It takes those sales reps roughly four quarters to get productive. So, the majority of the productivity will show up next year, which should drive the year-on-year model to be favorable relative to what we had this year. And we are seeing the early payoff of some of the investments we made in acquisition accounts and acquisition districts, as I mentioned in my prepared remarks, showing up positively and accelerating through the course of the year.

With regard to product gross margins, as Ron mentioned, we have been maintaining strong margins across the board, both on product and services, reflecting the differentiation of our offerings, the work that we've done in terms of driving productivity in the business, and the discipline of our sales force to capture the full value of our offerings. And we think that regardless of the ELA picture, we have a sound business model on the gross margin side. We have been disciplined on operating expenses. As we said, we have outlaid the sales head count without adding to the operating expense structure of the company. And we'll tell you more about our plans for how we



continue to be disciplined on operating expenses next year. But overall, the business model of the company is a strong one. I have every confidence that on the top line, the investments we're making this year, together with our really strong product portfolio, should drive positive territory next year.

Wamsi Mohan

Analyst, Bank of America Merrill Lynch (US)

George, appreciate that color. If I could really quick, on the ELAs, what is the hesitancy that you're seeing at the customer base, particularly because they don't necessarily have to shell out the cash upfront? So, why is this not an indication that they're kicking the tires around other products? Or how should people read this hesitancy around signing ELAs?

George Kurian

President, Chief Executive Officer & Director, NetApp, Inc.

I think, first of all, with regard to our competitive position, the data that we mentioned about our ability to win new accounts and gain share in new districts proves that we have strong competitive position. With regard to these accounts that we are doing ELA discussions with, we are deeply, deeply involved in those accounts. We've got many years of experience dealing with them, and we don't see that they're headed to an alternate architecture or alternate buying motion. I think these transactions are complex. They require coordination across many departments in the customer. We've always been transparent about the fact that they're lumpy, right? And there's very few of them. So, my own view is ELAs are 1% to 2% of our business. The majority of the business is extremely healthy. These customers that we are in discussions with, we have other ways to pursue meeting their needs beyond ELAs, and we are using that in other parts of some of these accounts. So, we'll tell you more as the ELAs come through and we get more visibility into some of these discussions going forward.

Wamsi Mohan

Analyst, Bank of America Merrill Lynch (US)

Okay. Thank you.

Kris Newton

Vice President-Corporate Communications & Investor Relations, NetApp, Inc.

Thanks, Wamsi. Next question.

Operator: Next question comes from Katy Huberty with Morgan Stanley.

Kathryn L. Huberty

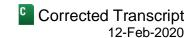
Analyst, Morgan Stanley & Co. LLC

Thank you. Good afternoon. Just looking at the product revenue trajectory, the decline accelerated in the January quarter despite an easier compare. Can you just talk about where you saw some of the incremental weakness in January?

George Kurian

President, Chief Executive Officer & Director, NetApp, Inc.

Well, I think the ELA was a contributing factor to the decline. I think if the ELA had come in, I think the picture would have been quite different, Katy. I think with regard to the weakness in product revenue, it continues to be in the largest enterprises. As we have said, those are the ones that are most affected by uncertain macroeconomic buying conditions. And we are trying to balance our exposure to those accounts by acquiring new accounts.



We've seen good results from that. And hopefully, those two lines should cross over at some point in the near future.

Kathryn L. Huberty

Analyst, Morgan Stanley & Co. LLC

Thank you. Ron, congratulations on your retirement.

Ronald J. Pasek

Executive Vice President & Chief Financial Officer, NetApp, Inc.

Thanks, Katy.

Kris Newton

Vice President-Corporate Communications & Investor Relations, NetApp, Inc.

Thanks, Katy. Next question.

Operator: Our next question comes from Tim Long with Barclays.

Tim Long

Analyst, Barclays Capital, Inc.

Thank you. Congratulation as well, Ron. George, Ron, I just wanted to ask about the cloud data services business. It is kind of moving higher, but it seems like the last few quarters you've been adding more partner that you GA at and more products and solutions. And I think we're at pretty much four quarters in a row where kind of the sequential growth was about \$10 million, give or take \$1 million, in that line. So, could you just talk a little bit about what you think it will take for that line to inflect a little bit more? Is it more experience with the partners or other products? Or what do you think it will be that will make that line start to move a little more aggressively higher? Thank you.

George Kurian

President, Chief Executive Officer & Director, NetApp, Inc.

Thanks for the question. There are two things that we believe will allow us to move that line up. I think the first is we continue to do enablement and training, and we are acquiring more new customers every single day. These workloads or applications that we serve in the public cloud, they are important applications. Right? They're mission-critical applications, high-performance applications. And so, it takes a while for the customer to get comfortable with the usage of our technology before they adopt and expand. We are seeing some of the early customers who did proof of concepts with us, started to move some workloads, now starting to broaden their book of business. So, that will take a little bit of ramp time.

The second is due to overwhelming demand and the fact that operationally we are in the early phases of a multiregion global rollout, we have a process that we've agreed on with the hyperscale cloud provider, which is we call – which they call white listing, where the customer requires a registration for us to manually approve them being on-boarded. We are in a window where we're working hard to remove white listing. And that will allow us to scale demand in a much more automated fashion. So, those are the two key things that we need to get through to be able to scale it even faster.

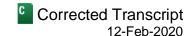
Tim Long

Analyst, Barclays Capital, Inc.



NetApp, Inc. (NTAP)

Q3 2020 Earnings Call



Okay. And I assume we're still on track with the long-term target here?

George Kurian

President, Chief Executive Officer & Director, NetApp, Inc.

We have clearly signs of the favorable demand patterns. We see that the market opportunity is clearly there to get, and that's clearly our goal and intent. As we said, we are about a year behind where we wanted to be because of the time it's taken us to get these services to production readiness. And so, we're going to continue to push to see how we can get to that target, and we'll keep you updated on progress.

Tim Long

Analyst, Barclays Capital, Inc.

Okay. Thank you.

Kris Newton

Vice President-Corporate Communications & Investor Relations, NetApp, Inc.

Thanks, Tim. Next question?

Operator: Our next question comes from Aaron Rakers with Wells Fargo.

Aaron Rakers

Analyst, Wells Fargo Securities LLC

Yeah. Thanks for taking the question, and also congratulations, Ron. It's been great working with you. I apologize to go back to this discussion, but maybe just trying to understand the math a little bit more given I think the questions I'll get is, if I look at the lumpiness in the ELA business, and I appreciate that that lumpiness will continue, I think it's important to kind of understand what you're saying about the gross margin. So if I assume the ELA gross margin is close to 100%, it seems like your implicit guide on gross margin is back into the mid-65% range. So, I guess, what I'm asking is what am I missing? And I can appreciate the mix of the business is a variable in the April quarter. But I'm just trying to think about if ELAs aren't there, how do we think about that gross margin structure going through the course of the next couple of guarters?

Ronald J. Pasek

Executive Vice President & Chief Financial Officer, NetApp, Inc.

So, we guided gross margin for the guarter between 66% and 67%. Last guarter for Q3, it was closer to 68%. You have a higher mix of product revenue in Q4. That's the biggest degradation to margin. Without going into a specific number, the product margin guide employed in that is actually higher than Q3 because of the ELA. So, you can't see all this, but I'm telling you it actually holds together. So...

Aaron Rakers

Analyst, Wells Fargo Securities LLC

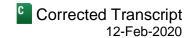
Okay. And the ELA, I know that ELA attributes, there's effects that after the upfront software contributions that actually you have some hardware-only revenue that kicks in that has lower margin structure. That's not a variable at this point?

Ronald J. Pasek

Executive Vice President & Chief Financial Officer, NetApp, Inc.

NetApp, Inc. (NTAP)

Q3 2020 Earnings Call



That's right. That's kind of the variable you got. As I said earlier, you have mix now. We didn't historically have a mix difference in margin between All-Flash and Hybrid, and now we do. There's a big difference between what you sell at All-Flash in the margin versus Hybrid. Plus, the mix of software is a wild card. So, last quarter in Q3, we saw software being less of the total than we did in Q2, and that was a little bit of the degradation. So, there's a lot of dynamics going on under there.

Aaron Rakers Analyst, Wells Fargo Securities LLC	Q
Okay. Thank you very much.	
Ronald J. Pasek Executive Vice President & Chief Financial Officer, NetApp, Inc.	A
Sure.	
Kris Newton Vice President-Corporate Communications & Investor Relations, NetApp, Inc.	A
All right. Thanks, Aaron. Next question?	
Operator: Our next question is from Mehdi Hosseini with SIG.	
Mehdi Hosseini Analyst, Susquehanna International Group	Q

Thanks for taking my question. And Ron, it's been very nice working with you, and good luck with your next endeavor. George, when I look at your guide for the April quarter and I just make some assumption for the All-Flash Array, it seems like you're going to exit FY 2020 with a high-single digit decline in All-Flash Array revenues. So as you reposition the sales force and you reload, how should we think about the embedded growth assumption for this particular area, All-Flash Array? Are we set up for double-digit growth? And if so, what gives you the confidence, other than just hiring 200 more salespeople? And I have a follow-up.

George Kurian

President, Chief Executive Officer & Director, NetApp, Inc.


I think this year the All-Flash Array business has been affected in two dimensions. One was the fact that our largest customers who were most impacted by the macro were heavily All-Flash customers. So from a product mix perspective, the fact that our biggest accounts underperformed or bought less impacted our All-Flash business more substantially than it impacted pretty much every other product in the company. The second is that the ELAs were also heavily All-Flash-oriented. So, both of those have been contributing factors to the year-onyear declines in the All-Flash category.

We expect the work that we're doing with the deployment of additional sales force resources as well as focusing our compensation plans and our sales objectives on returning to growth in the All-Flash category to be able to drive our business at an above-market growth rate. And we'll tell you more about that as we issue the FY 2021 guide. But we are taking actions to focus our sales force on the best-in-class product in the All-Flash category, which is ours, right? And we have every confidence that we should be able to meet or beat the market next year.

Mehdi Hosseini

Analyst, Susquehanna International Group





Sure. And a quick follow-up, I understand ELAs have a material impact on product margin. But excluding ELA, NAND prices are going to go up and they're going to go up much higher than where they are today. So, how are you able to manage product gross margin independent of ELA? Because I perceive ELAs as volatile, and there's no way I could model that. So, I just want to think about the increase in bill of material and how you're going to be able to manage that.

Ronald J. Pasek

Executive Vice President & Chief Financial Officer, NetApp, Inc.

So, Mehdi, two things. Number one is, as you saw this quarter, I think quarter-to-quarter NAND prices went up about 4% and had a very minimal effect on our gross margin, because contrary to popular belief, not a big huge portion of the COGS in our system is actually NAND, right. A lot of it's software, a lot of it's other parts. So, I think what you should see this year is you're right. This year should project to see NAND go up, but it won't have a huge material effect on gross margin because there's a lot of other components.

Mehdi Hosseini

Analyst, Susquehanna International Group

And is that because you're able to – there's another replacement cycle coming, is there a premium? Because on the margin, BOM's going higher, I understand NAND is a small portion, but it's still going higher.

George Kurian

President, Chief Executive Officer & Director, NetApp, Inc.

Listen, I think, first of all, for the drives in our platforms, we typically pass the cost on to our customers, right? I think NAND is not an embedded component of our system. It is a consumable that we pass on to customers. And so, we don't try to mask the commodities in terms of the drives in our system. And so, there will be – at some point as the market adjusts upward, if that is the trajectory, we're going to be discrete about making sure that we pass on some of that to our customers, right? And so, we've had that history. I think the industry as a whole has had that history, and we'll disclose it when we do it, right?

I think with regard to product gross margins, they've been strong this year, and even without ELAs, because of the fact that our sales force has been enabled and we know how to sell the value of our offerings. A substantial portion of that value is actually software that both makes our systems the most efficient in the industry, but also allows our customers to uniquely take advantage of hybrid cloud capability that nobody else in the industry has. And so, we are differentiated in software. That's proven out in the ability to hold gross margins in a tough economic environment.

Mehdi Hosseini Analyst, Susquehanna International Group	Q
Clear. Thank you.	
Kris Newton Vice President-Corporate Communications & Investor Relations, NetApp, Inc.	A
All right. Thanks, Mehdi. Next question?	
Operator: Thank you. Our next question comes from Matt Cabral with Credit Suisse.	

Matthew Cabral

Analyst, Credit Suisse Securities (USA) LLC

Yeah. Thank you. George, can you just talk a little bit about the wider demand environment that you're seeing, and if it's changed at all versus the prior few quarters? And then, I guess, given it's been about a year since you've been calling out macro as a headwind, what gives you confidence that these larger deals are just actually being pushed as opposed to either competitive losses or some sort of a secular shift in customers thinking about their on-prem footprint more broadly?

George Kurian

President, Chief Executive Officer & Director, NetApp, Inc.

So, we saw – the first signs of the macro being a little bit more choppy was about a year ago in January. We saw a substantial step-down from that level of uncertainty into a much more sort of uncertain environment in Q1 - I think from Q1 - I of our fiscal Q1. I think from then on, it's stayed relatively in the same territory. I wouldn't say it has gotten worse.

It is reflective of three or four key things. I think the first is buying cycles are longer and the amount of spend per transaction is smaller. I think we have consistently seen a higher rate and number of transactions across a broader range of accounts, especially as we've added sales capacity through the year. And so, that's indications that we can win in net new accounts, but that the average transaction size is more muted.

You also see the fact, as we said, where people are buying for now versus buying capacity for the long term. Even though you hand people incentives to buy a larger transaction, they're more sort of comfortable buying for the short term. Those are some of the key things.

With regard to what gives us confidence that we can return to growth, listen, I think, first of all, we have relatively easy compares in the first half of next year. We've put in capacity ahead of that window to get our sales teams productive. We've got work to do to enable all the 200 that we've put in place. But the results from the new deployments of resources in terms of customer wins, units, sales volume, use cases, have all been really encouraging.

With regard to these large customers that we're engaged with, we have deep relationships with them. We know when they're making an architectural choice to go to the cloud, because we are an intimate part of those cloud discussions with many. And frankly, as we said in our prepared remarks, some of them going to cloud might be a near-term hindrance to revenue growth, but they give us a much broader revenue opportunity in the medium term. Right? We mentioned the fortune 10 company, which as they've moved to cloud has given us a maybe three- to four-times larger opportunity than we had on premises. And so, we're excited about that opportunity in those accounts that are choosing to move to cloud.

Kric	Newton	
MID	146WL011	

Vice President-Corporate Communications & Investor Relations, NetApp, Inc.

All right. Thanks, Matt. Next question?

Operator: Thank you. Our next question comes from Ananda Baruah with Loop Capital.

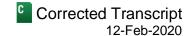
Ananda Baruah

Analyst, Loop Capital Markets LLC



NetApp, Inc. (NTAP)

Q3 2020 Earnings Call



Hi. Good afternoon, guys. Appreciate you taking the question. Ron, from me as well, congratulations, it's been great working with you, really enjoyed it.

Ronald J. Pasek

Executive Vice President & Chief Financial Officer, NetApp, Inc.

Thank you. Appreciate that.

Ananda Baruah

Analyst, Loop Capital Markets LLC

Yeah, you're welcome. George, I know you just said that you don't - at least, broadly speaking, you don't think that you're seeing the spending environment get more challenging. Could you – like if I back out the ELAs from the strategic revenue, you've put up slightly sort of more favorable declines in the Jan quarter, but it was off a meaningfully easier compare. And so, I don't know, the numbers seem to suggest that like maybe there is some incremental interference in the spending environment. So, I just wanted to run that by you and just make sure that I understood your comment accurately.

And then, I'm just going to add one more in there, too. Do you feel like with the new sales force ramp on that you're where you - from a productivity perspective, that you're where you wanted to be at this point? If you could update us there. I think we're all just looking for kind of context around not just the product revenue, but the strategic product revenue spending dynamic. Thanks.

George Kurian

President, Chief Executive Officer & Director, NetApp, Inc.

Listen, I think that we're seeing the environment is choppy. Right? We are seeing that customer spending, enterprise IT spending for on-premises data centers is choppy, and that has been true for a few quarters now. Do I have enough data to say it's a shade better or a shade worse? I don't have that data. Right? I'm just saying it is pretty choppy and uncertain. I think with regard to the sales force productivity, we've always said it's between three and four quarters, roughly four quarters for a new account manager to be fully trained and equipped and ready. We said that we would be adding increments of 50 head count starting in Q2 of fiscal year 2020 and finishing at the end of Q1 fiscal year 2021.

So, we would have four chunks of that. We are on track with the hiring and we're working hard on enablement. Right? And so, I think if you do the math, the majority of the productivity impact of that head count is actually next fiscal year. And listen, we'd love to move the productivity impact earlier, and we're doing everything we can. But I think that's where you should reasonably model it.

Anand	la B	Baru	ıar
-------	------	------	-----

Analyst, Loop Capital Markets LLC

Okay. Okay. Great. Thank you.

Kris Newton

Vice President-Corporate Communications & Investor Relations, NetApp, Inc.

Thanks, Ananda. Next question?

Operator: Our next question is from Matt Sheerin with Stifel.

Matthew John Sheerin

Analyst, Stifel, Nicolaus & Co., Inc.

Yes. Thank you. I wanted to ask about any potential impact you're seeing from the coronavirus and your supply chain, given that most of your key suppliers are in Asia and China? So, any constraints there, or given that you're still early in the quarter and you tend to be more back-end loaded by the time you get through the quarter, that shouldn't be an issue?

George Kurian

President, Chief Executive Officer & Director, NetApp, Inc.

Listen, our Q4 revenue guide does not include any disruption to our supply chain from the coronavirus. So far, two elements of our business and their potential impact to coronavirus. Right? On the demand side, we don't have a large business in China. We, as you know, prosecute that business through a joint venture with Lenovo, who are the distributors of our technology in China. Our customers do large amounts of business in China. So, I would model on the demand side that our impact to us is a second order derivative. Right?

With regard to the supply side, with regard to our supply chain, yes, we like others have supply base that is built – that has a meaningful footprint in China. And we are working pretty hard on contingency planning to minimize disruptions. So far, we have not seen any, but I think there's probably likely some and we're working hard to minimize that.

Matthew John Sheerin

Analyst, Stifel, Nicolaus & Co., Inc.

Okay. Thank you.

Operator: Thank you. Our next question comes from Steven Fox with Cross Research.

Steven Fox

Analyst, Cross Research LLC

Thanks. Good afternoon. Congrats, Ron, on your retirement. I'm thinking you might have a future as a NAND analyst going forward. You may not want the job. In terms of questions, I was just curious, this may be in the rounding of the numbers, but it looks like sales through the channel were a little weaker year-over-year. I was wondering if you could talk a little bit about that. And also similar question on the public sector markets, was there any changes relative to your expectations there? It seemed like it came off a real regular sort of end to their October fiscal year. Thank you.

Ronald J. Pasek

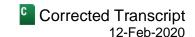
Executive Vice President & Chief Financial Officer, NetApp, Inc.

So with respect to the mix of channel, I mean that vacillates – it's usually 80/20ish. It vacillates around that mean there is nothing underlying there that is permanent or unusual.

George Kurian

President, Chief Executive Officer & Director, NetApp, Inc.

With regard to the public sector business, mostly performed according to plan. I think we saw a pretty normal pattern of business in our public sector.



Steven Fox

Analyst, Cross Research LLC

And just as a follow-up to that, any initiatives to sort of maybe reaccelerate your business there? I know one of your smaller competitors has been focusing on that area. Do you see that as a threat? Or is this more just tied to general budgets?

George Kurian

President, Chief Executive Officer & Director, NetApp, Inc.

Listen, I think we have a variety of ways to broaden our relevance in the public sector. We are working with some of our cloud provider partners to be part of their initiatives and to serve our men and women in uniform in new and interesting ways. So, we'll tell you more about that as we bring those to market.

Steven Fox

Analyst, Cross Research LLC

Okay. Thank you very much.

Kris Newton

Vice President-Corporate Communications & Investor Relations, NetApp, Inc.

Thank you, Steve. Next question?

Operator: Thank you. Our next question comes from Jim Suva with Citigroup.

Jim Suva

Analyst, Citigroup Investment Research

Thanks very much. George, if I remember right, it was approximately six months ago you'd mentioned about increasing sales force by 200, and you mentioned it again. I was just wondering, is there the tempo or the cadence of that going faster than expected, in line with expected, slower than expected? Because what I'm trying to do is figure out the softer guidance. Is it being impacted at all by that sales force transition? Or is it more macro and just longer decision-making time lines? Thank you so much.

George Kurian

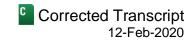
President, Chief Executive Officer & Director, NetApp, Inc.

With regard to the sales force, we said that we would add 200 incremental sales resources to allow us to acquire new customers. We laid that out in four quarters sort of saying that we would start in Q2 of this fiscal year and finish at the end of Q1 of fiscal year 2021. And we are on track. As I said in my prepared remarks, we are bringing good candidates on board and we are generally on track. We also said that it would take a typical new sales rep about four quarters to get productive. So if you do the math, the majority of the benefits of that investment really are next year, right? With regard to Q4, the change or the softness has really helped us being a little bit more conservative on ELAs, going from a previously what we thought would be 2% down to 1%, maybe a shade below 1%, in that range, right? And so, I think that's the majority of the change between what you saw previously and what you see now.


Jim Suva

Analyst, Citigroup Investment Research

Thank you so much for the clarifications and detail. It's greatly appreciated. And, Ron, we'll greatly miss you.



Ronald J. Pasek	A
Executive Vice President & Chief Financial Officer, NetApp, Inc. Thank you. Appreciate it, Jim.	, ,
Kris Newton	Δ
Vice President-Corporate Communications & Investor Relations, NetApp, Inc. Thanks, Jim. Next question?	/\
Operator: Our next question is from Simon Leopold with Raymond James.	
Simon Leopold Analyst, Raymond James & Associates, Inc.	Q
Thank you for taking the question. And Ron, congratulations on the retirement. I wanted talk about your overall philosophy regarding return of capital. You've been buying back \$500 million this quarter, paying a good dividend, over \$100 million. And so, you've be cash flow. And you're almost out of the authorized \$600 million. So, I assume you're go some point. But I guess what I'm trying to get to is the long-term philosophy, and does	a lot of stock, another en exceeding your free bing to update us on that at the transition of CFO mean
that you'll want to wait for the new CFO to set a philosophy? Or how are you thinking?	
Ronald J. Pasek	A
	vidend is permanent. That's nd to your point, we're fairly soon and the
Ronald J. Pasek Executive Vice President & Chief Financial Officer, NetApp, Inc. Well, yeah, I think it's going to coincide with a change in the fiscal year when we give t give some clarity around what would happen to the capital allocation policy. But the divinot going to change. If anything, it's going to go up as we proceed from here on out. An almost done with a \$4 billion share repurchase. So, you can see that getting to an end company will probably reclarify what the next tranche will be going forward. And I'll let that with George. George Kurian	vidend is permanent. That's nd to your point, we're fairly soon and the
Ronald J. Pasek Executive Vice President & Chief Financial Officer, NetApp, Inc. Well, yeah, I think it's going to coincide with a change in the fiscal year when we give t give some clarity around what would happen to the capital allocation policy. But the divinot going to change. If anything, it's going to go up as we proceed from here on out. An almost done with a \$4 billion share repurchase. So, you can see that getting to an end company will probably reclarify what the next tranche will be going forward. And I'll let that with George.	ridend is permanent. That's and to your point, we're fairly soon and the my successor determine A The sources and uses of portant asset for both
Ronald J. Pasek Executive Vice President & Chief Financial Officer, NetApp, Inc. Well, yeah, I think it's going to coincide with a change in the fiscal year when we give t give some clarity around what would happen to the capital allocation policy. But the did not going to change. If anything, it's going to go up as we proceed from here on out. An almost done with a \$4 billion share repurchase. So, you can see that getting to an end company will probably reclarify what the next tranche will be going forward. And I'll let that with George. George Kurian President, Chief Executive Officer & Director, NetApp, Inc. I'd just say that Ron and I have had a common philosophy and a shared one around the cash. I don't think you should see a radical departure from our belief that cash is an im investing in the long-term health of the business and in terms of providing returns to should see us make a radical departure from that philosophy go forward. Simon Leopold	ridend is permanent. That's and to your point, we're fairly soon and the my successor determine A The sources and uses of portant asset for both
Ronald J. Pasek Executive Vice President & Chief Financial Officer, NetApp, Inc. Well, yeah, I think it's going to coincide with a change in the fiscal year when we give t give some clarity around what would happen to the capital allocation policy. But the did not going to change. If anything, it's going to go up as we proceed from here on out. At almost done with a \$4 billion share repurchase. So, you can see that getting to an end company will probably reclarify what the next tranche will be going forward. And I'll let that with George. George Kurian President, Chief Executive Officer & Director, NetApp, Inc. I'd just say that Ron and I have had a common philosophy and a shared one around the cash. I don't think you should see a radical departure from our belief that cash is an im investing in the long-term health of the business and in terms of providing returns to should see us make a radical departure from that philosophy go forward.	ridend is permanent. That's and to your point, we're fairly soon and the my successor determine A The sources and uses of portant asset for both
Ronald J. Pasek Executive Vice President & Chief Financial Officer, NetApp, Inc. Well, yeah, I think it's going to coincide with a change in the fiscal year when we give t give some clarity around what would happen to the capital allocation policy. But the did not going to change. If anything, it's going to go up as we proceed from here on out. An almost done with a \$4 billion share repurchase. So, you can see that getting to an end company will probably reclarify what the next tranche will be going forward. And I'll let that with George. George Kurian President, Chief Executive Officer & Director, NetApp, Inc. I'd just say that Ron and I have had a common philosophy and a shared one around the cash. I don't think you should see a radical departure from our belief that cash is an iminvesting in the long-term health of the business and in terms of providing returns to shift you should see us make a radical departure from that philosophy go forward. Simon Leopold Analyst, Raymond James & Associates, Inc.	ridend is permanent. That's and to your point, we're fairly soon and the my successor determine A The sources and uses of portant asset for both



Louis Miscioscia

Analyst, Daiwa Capital Markets America, Inc.

Okay. Thank you. Ron, best of luck. It was good having you. So, I wanted to just – and I went back further, 10 years, but really want to focus on the last 7 years. If I take out the ELAs for the quarter just to look at product revenue, on a quarter-to-quarter basis, the average growth is actually about \$39 million, if I'm getting this all right. And with that, four out of the last seven actually were material misses, and the other three were just basically hitting, let's say, \$73 million to \$77 million quarter-to-quarter. So, I guess, I'd be just a little worried on even this lower product revenue taking out ELAs. So again, given the choppy environment and all the uncertainty, why would you be able to hit the midpoint?

George Kurian

President, Chief Executive Officer & Director, NetApp, Inc.

You're talking about Q4?

Louis Miscioscia

Analyst, Daiwa Capital Markets America, Inc.

Q4 over Q3, yes. Sequential growth of product revenue to get to the – if I'm modeling very easily software maintenance and services, I don't think they're hard to model. And thus, when I look at product revenue, I take out the \$50 million, again, it seems like your average was \$39 million quarter-to-quarter.

George Kurian

President, Chief Executive Officer & Director, NetApp, Inc.

Q4 has always been the strongest quarter in terms of a year-end finish for our sales force. I think we have done a good amount of work in terms of looking at our pipeline, and we're not saying that the guide isn't – requires really good execution and doesn't require disruption due to coronavirus or anything else. But I think that we're counting on the fact that we are at the end of a fiscal year, and Q4 is the quarter that those sales reps that are in the money are going to bring in transactions, right? I think that's the short summary.

I think like all plans, we go into the quarter looking at our pipeline, looking at close rates, looking at how many transactions that are high probability, medium probability, low probability are required to get in these numbers, and we've done that work. It is a choppy environment. And so, we've tried to be cautious around the probabilities, but we're doing as much due diligence as we can with regard to the quality of the bookings forecast that we give you.

Louis Miscioscia


Analyst, Daiwa Capital Markets America, Inc.

Okay. Thank you.

Kris Newton
Vice President-Corporate Communications & Investor Relations, NetApp, Inc.

All right. Thanks, Lou. Next question?

Operator: Our next question comes from Eric Martinuzzi with Lake Street Capital Markets.

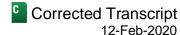


Eric Martinuzzi Analyst, Lake Street Capital Markets LLC Yeah, you've given us some good clarity on the sales hiring effort. I was just curious where did our head count finish up for January 31 and where do you expect it ending the fiscal year, total? Ronald J. Pasek Executive Vice President & Chief Financial Officer, NetApp, Inc. It was roughly flat. It hasn't changed all that much. You know, we haven't been in a hiring mode except on the sales force side. We're holding OpEx essentially flat this fiscal year. Some of that's variable comp, but it obviously implies that we're not adding a lot of people, just in certain areas and rather surgically. Eric Martinuzzi Analyst, Lake Street Capital Markets LLC Okay. You guys normally have a college hiring cycle that would probably bring on people in Q1. Are you continuing to pursue that or has that been kind of suspended? Ronald J. Pasek Executive Vice President & Chief Financial Officer, NetApp, Inc. No, that's ongoing. Eric Martinuzzi Analyst, Lake Street Capital Markets LLC Okay. Thank you. Kris Newton Vice President-Corporate Communications & Investor Relations, NetApp, Inc. Thanks, Eric. Next question? Operator: Our next question comes from Nik Todorov with Longbow Research. Nikolay Todoroy Analyst, Longbow Research LLC Hi, guys. Good afternoon. George, we're hearing that the HCl systems are displacing more and more traditional servers and storage systems. So, I get that suggests that the market could be moving to that enterprise scale applications that your product addresses. But can you provide us with your outlook for 2020 in terms of do you expect to see an inflection in your HCI revenue in the next year? George Kurian President, Chief Executive Officer & Director, NetApp, Inc. Listen, HCI addresses some of the use cases in the customers' data center, particularly ones that are single

Listen, HCI addresses some of the use cases in the customers' data center, particularly ones that are single application use. I think that we have a good offering. It's differentiated for mixed workloads and has several elements for customers who require good data management capabilities even in a single application use. And we're focusing our efforts in HCI in that part of the market. We don't see HCI displacing sort of the core of solid state storage. Right? I think Fibre Channel storage as well as high performance scale-out NFS storage has still got many, many applications in the data center. And our original view that HCI might displace those isn't being

NetApp, Inc. (NTAP)


Q3 2020 Earnings Call



proven true. And I think you'll see us push aggressively with our Flash and Hybrid Flash products to address those use cases. Nikolay Todorov Analyst, Longbow Research LLC Got it. If I can follow up just quickly, are you willing to share what percent of customers are still at a proof-ofconcept stage with CDS? George Kurian President, Chief Executive Officer & Director, NetApp, Inc. No, it's too early to comment on that. I think I would just tell you the majority of our customers today on CDS are in early production. Right? So, they are in – you could say they are in proof of concept of their first application deployment on our platform, and they might be in production on that application. But that's the first of many they want to move to that platform. So, broadly speaking, until we sort of remove ungated demand, which is removing what we call white listing, every customer is in sort of a proof-of-concept mode. And once we remove that, you should be able to see much more automated on-boarding of customers to that platform. Nikolay Todorov Analyst, Longbow Research LLC Got it. Thanks, guys. Good luck, Ron. Kris Newton Vice President-Corporate Communications & Investor Relations, NetApp, Inc. Thank you, Nik. Next question? **Operator**: Our next question comes from George Iwanyc with Oppenheimer. George Iwanyc Analyst, Oppenheimer & Co., Inc. Thank you for taking my question, and best of luck, Ron. Ronald J. Pasek Executive Vice President & Chief Financial Officer, NetApp, Inc. Thank you. George Iwanyc Analyst, Oppenheimer & Co., Inc. George, could you maybe give us a bit more color on trends in North America? Are there any areas where you're seeing market share gains from a workload perspective? Are you starting to see any benefit from the streamlined purchasing model? George Kurian President, Chief Executive Officer & Director, NetApp, Inc.

I think with regard to the use of consumption and consumption-based offerings, we see that our cloud data services plus managed services from partners are really good opportunities for customers to get going with us in





a consumption offering. I think we made our subscription-type model available. We're seeing early interest that's very healthy. And we are working with a small group of customers on proof of concepts, getting them on board, and going from there.

With regard to the streamlined pricing and packaging of our platforms, I think that's a big part of why product gross margins continue to be healthy. Right? I think that customers are able to understand the value that we offer in a much more streamlined way than we historically used to. And so, it's another support element for product gross margins helping our sales force establish value with customers. With regard to some of the shifts we see going on in the market, as I mentioned, we are participating with the hyperscaler cloud providers in new market opportunities, and especially in the public sector market. We'll tell you more about it as those become real. But they expand our total addressable market opportunity in a way that we didn't before.

Kris Newton Vice President-Corporate Communications & Investor Relations, NetApp, Inc. All right. Thanks, George. Next question? Operator: Thank you. And our final question will come from Nehal Chokshi with Maxim. **Nehal Sushil Chokshi** Analyst, Maxim Group LLC Yeah. Thank you. The year-over-year trajectory on the hardware maintenance went from declining mid-single digits to flat. Is there a narrative behind that? Ronald J. Pasek Executive Vice President & Chief Financial Officer, NetApp, Inc. Yeah. So, actually, if you remember, even in Q1 and Q2, adjusting for currency, we were flat. This quarter, it's up about 5%. What I tried to put in my prepared remarks is that we've actually started to see the benefits of some of the work we've been doing in renewals. So it's finally starting to pay off. Better renewal rates, better structures, better pricing, better discounting. So, you'll have to wait until next year, but that's actually a bright spot. That trend line is actually in really good shape. Nehal Sushil Chokshi Analyst, Maxim Group LLC Okay. Thank you.

George Kurian


Kris Newton

President, Chief Executive Officer & Director, NetApp, Inc.

Vice President-Corporate Communications & Investor Relations, NetApp, Inc.

Our Data Fabric strategy is creating value for our customers, NetApp and our investors. Only NetApp has the strategy, the innovation portfolio and customer experience to help customers succeed in hybrid multi-cloud IT. This integration with the leading public clouds and industry-leading technology for on-premises storage solutions gives us a sustainable competitive advantage. We'll continue our strong focus on operational discipline, which enables us to make the strategic investments in sales coverage, customer experience in hybrid multi-cloud

All right. Thanks, Nehal. I'm going to pass it back to George for some final comments.



solutions needed to capitalize on the opportunity ahead. We are seeing early signs of success by getting in front of more customers, which gives me confidence that our investments will pay off in future growth.

Thank you all and look forward to speaking with you again next quarter.

Operator: Ladies and gentlemen, this concludes today's conference call. Thank you for your participation. You may now disconnect.

Disclaimer

The information herein is based on sources we believe to be reliable but is not guaranteed by us and does not purport to be a complete or error-free statement or summary of the available data. As such, we do not warrant, endorse or guarantee the completeness, accuracy, integrity, or timeliness of the information. You must evaluate, and bear all risks associated with, the use of any information provided hereunder, including any reliance on the accuracy, completeness, safety or usefulness of such information is not intended to be used as the primary basis of investment decisions. It should not be construed as advice designed to meet the particular investment needs of any investor. This report is published solely for information purposes, and is not to be construed as financial or other advice or as an offer to sell or the solicitation of an offer to buy any security in any state where such an offer or solicitation would be illegal. Any information expressed herein on this date is subject to change without notice. Any opinions or assertions contained in this information do not represent the opinions or beliefs of FactSet CallStreet, LLC, or one or more of its employees, including the writer of this report, may have a position in any of the securities discussed herein.

THE INFORMATION PROVIDED TO YOU HEREUNDER IS PROVIDED "AS IS," AND TO THE MAXIMUM EXTENT PERMITTED BY APPLICABLE LAW, FactSet Calistreet, LLC AND ITS LICENSORS, BUSINESS ASSOCIATES AND SUPPLIERS DISCLAIM ALL WARRANTIES WITH RESPECT TO THE SAME, EXPRESS, IMPLIED AND STATUTORY, INCLUDING WITHOUT LIMITATION ANY IMPLIED WARRANTIES OF MERCHANTABILITY, FITNESS FOR A PARTICULAR PURPOSE, ACCURACY, COMPLETENESS, AND NON-INFRINGEMENT. TO THE MAXIMUM EXTENT PERMITTED BY APPLICABLE LAW, NEITHER FACTSET CALLSTREET, LLC NOR ITS OFFICERS, MEMBERS, DIRECTORS, PARTNERS, AFFILIATES, BUSINESS ASSOCIATES, LICENSORS OR SUPPLIERS WILL BE LIABLE FOR ANY INDIRECT, INCIDENTAL, SPECIAL, CONSEQUENTIAL OR PUNITIVE DAMAGES, INCLUDING WITHOUT LIMITATION DAMAGES FOR LOST PROFITS OR REVENUES, GOODWILL, WORK STOPPAGE, SECURITY BREACHES, VIRUSES, COMPUTER FAILURE OR MALFUNCTION, USE, DATA OR OTHER INTANGIBLE LOSSES OR COMMERCIAL DAMAGES, EVEN IF ANY OF SUCH PARTIES IS ADVISED OF THE POSSIBILITY OF SUCH LOSSES, ARISING UNDER OR IN CONNECTION WITH THE INFORMATION PROVIDED HEREIN OR ANY OTHER SUBJECT MATTER HEREOF.

The contents and appearance of this report are Copyrighted FactSet CallStreet, LLC 2020 CallStreet and FactSet CallStreet, LLC are trademarks and service marks of FactSet CallStreet, LLC. All other trademarks mentioned are trademarks of their respective companies. All rights reserved.